# Welcome to Shinjuku Gyoen National Garden

The present site of Shinjuku Gyoen was originally one part of Edo residence of the Lord Naito, the vassal of levasu Tokugawa. In the Meiji era, it became an agricultural experiment station, and then in 1906 it was made into an imperial garden. After the war in 1949, it was opened to the public as a national garden. The garden contains three styles, Landscape Garden, Formal Garden, and Japanese Traditional Garden, and is considered to be one of the most important



COO

SHARE

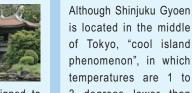
Landscape Garden

### Let's cool off at Kyu-Goryo-Tei

modern western style gardens in the Meiji era.

Kyu-Goryo-Tei is a building given by Japanese people in Taiwan to commemorate the wedding of Crown Prince Hirohito, who became Emperor

Showa. The building was originally designed to cool off while walking in the garden during summer, and you can feel cool breeze while looking at the Japanese garden. It is particularly recommended to visit here during cool time in a day, such as early morning or in the evening.



of Tokyo, "cool island phenomenon", in which temperatures are 1 to 3 degrees lower than

the civ center, is considered to occur.

Experience COOL SHARE

This phenomenon is expected to provide cool air to the city.



cool off spot

### Season when bees become active

At Shinjuku Gyoen, the maximum size of beehives can be found in August and September. Bees generally attack people to protect their hives or when they feel threatened. Please beware of the following 4 things.



Do not ward off bees with your hands.



Do not go into wooded areas or bushes.

Be careful if you wear dark clothing or anything that has a strong smell.

### Shinjuku Gyoen Service Center

11 Naito-machi, Shinjuku-ku, Tokyo, 160-0014

Do not leave open cans or plastic bottles.

Shinjuku Gyoen website English page http://www.env.go.jp/garden/shinjukugyoen/english/index.html



Published: Shinjuku Gyoen National Garden Management Office, Ministry of the Environment, Japan

## Visiting Infomation

#### Opening Hours

	Opening Hours	Gates Close	Greenhouse	Gates Close	Information Center / Promenade
$10/1 \sim 3/14$	$9:00 \mathrm{AM} \sim 4:00 \mathrm{PM}$	4:30PM	9:30AM ~ 3:30PM	4:00PM	9:00AM ~ 4:30PM
$3/15 \sim 9/30$	$9:00 \mathrm{AM} \sim 5:30 \mathrm{PM}$	6:00PM	$9:30 \mathrm{AM} \sim 5:00 \mathrm{PM}$	5:30PM	$9:00 \mathrm{AM} \sim 6:00 \mathrm{PM}$
$7/1 \sim 8/20$	$9:00 \mathrm{AM} \sim 6:30 \mathrm{PM}$	7:00PM	9:30AM ~ 6:00PM	6:30PM	9:00AM ~ 7:00PM

#### Special Open Days

Open throughout the following period Spring: March 25th to April 24th Autumn: November 1st to 15th

Admission Fee

Adults ¥500 (Group discount ¥400) Seniors (65 and over) ¥250 Students (with valid ID) ¥250 Children (junior high school students / 15 and under) FREE

#### Closed Days

Mondays (If a Monday is a public holiday, then closed the following weekday.) December 29 to January 3

#### Annual Pass

Adults (including seniors and college students) ¥2,000 High school students (with valid ID) ¥1,000

#### Wheelchair

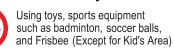
Free rental wheelchairs are available at all entrances and at the Service Center.



To ensure an enjoyable time for all visitors,

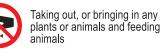
we ask you to refrain from the followings:

# Notice



Bringing and drinking alcoholic beverages

Smoking including electronic cigarettes



We appreciate your cooperation and hope you have a good time.

Playing musical instruments

Entering with animals Assistance dogs such as guide-dog, service dog and hearing assistance dog are allowed to enter with visitors

Throwing or leaving garbage anywhere other than trash boxes



<Prohibited>Commercial photography <Permission Required>Photo-shooting using reflector boards(bigger than 32 cm), or models

Bringing in tents, or parasols and use of products that cause fire or smoke