# From Low Carbon to Full Decarbonisation? A non-linear Learning Curve for Iskandar Malaysia

JAPAN PAVILION SIDE EVENT Triggering Non-linear Transformation for Full Decarbonisation 15 November 2016, 1515-1630

Japan Pavilion, COP22/CMP12, Marrakech, Morocco

Loon Wai Chau Chin Siong Ho

UTM-Low Carbon Asia Research Centre Department of Urban and Regional Planning Faculty of Built Environment Universiti Teknologi Malaysia





### Iskandar Malaysia LCS 2025 Background





### **FLAGSHIP A**

#### **IOHOR BAHRU CITY CENTRE**

- · Central Business District (CBD) as heritage and cultural city
- · Customs, Immigration and Quarantine Complex (CIQ)
- · Johor Singapore Causeway

### **FLAGSHIP B**

#### NUSAJAYA

- · Kota Iskandar
- EduCity
- · Medical Park
- · International Destination Resort
- · Southern Industrial & Logistics Clusters (SiLC)
- · Puteri Harbour

### **FLAGSHIP C**

#### WESTERN GATE DEVELOPMENT

- · Port of Tanjung Pelepas (PTP)
- · Tanjung Bin Power Plant
- · 2nd Link Access to Singapore
- · RAMSAR World Heritage Park
- · Tanjung Piai Southernmost Tip of Mainland Asia
- Maritime Centre

#### **FLAGSHIP D**

#### EASTERN GATE DEVELOPMENT

- · Tanjung Langsat Industrial Complex
- · Johor Port
- · Tanjung Langsat Port
- · Pasir Gudang Industrial Park

#### SENAI-SKUDAI

- · Senai Airport City
- · Senai High-Tech Park
- · Sedenak Industrial Park
- MSC Cyberport City
- · Johor Technology Park
- · University Technology Malaysia (UTM)

#### **FLAGSHIP E**

### Iskandar Malaysia LCS 2025 Background

Table 1: Projected main socio-economic variables

http://iskandarmalaysia.com.my/wp-content/uploads/2015/12/Education-pdf-pg81.jpg	To an

nttp://iskandarmaiaysia.com.my/	wp-content/upioaas/2015	/ 12/Eaucation-pat-pg81.jpg
---------------------------------	-------------------------	-----------------------------

	2005	2025	2025 /2005
Population (1000)	1,353	3,000	2.22
Household (1000)	303	706	2.33
GDP (Bill. RM)	35.7	141.4	3.96
Gross output (Bill. RM)	121.4	438.9	3.61
Primary industry	1.5	2.4	1.59
Secondary industry	86.2	274.0	3.18
Tertiary industry	33.7	162.5	4.82
Passenger transport de- mand (Mill. passenger-km)	9,565	59,524	6.22
Freight transport demand (Mill. ton-km)	8,269	26,054	3.15



Science to Action

i n makin Low Carbon Society Reality

### Our Principles

- Society at the core
- <u>Decoupling</u>, decarbonising + <u>co-benefits</u>
- Holistic: <u>techno</u>-fixes + <u>people</u>-centric, socially-rooted programs + <u>environment</u>al countermeasures

### Iskandar Malaysia LCS Blueprint 2025



















Research Team: Universiti Teknologi Malaysia (UTM), Kyoto University (KU), Okayama University (OU), National Institute for Environmental Studies (NIES)

Joint Coordinating Committee: Iskandar Regional Development Authority (IRDA), Federal Department of Town and Country Planning (JPBD), Malaysia Green Technology Corporation (MGTC)

Sponsorship: Japan International Cooperation Agency (JICA), Japan Science and Technology (JST)


Period: 2011 - 2016

### Research Output:

- i. Methodology to create LCS scenarios which is appropriate for Malaysia is developed.
- ii. LCS scenarios are created and utilized for policy development in IM.
- iii. Co-benefit of LCS policies on air pollution and on recycling-based society is quantified in IM
- iv. **Organizational arrangement of UTM** to conduct trainings on LCS scenarios for Malaysia and Asian countries is consolidated, and a network for LCS in Asia is established

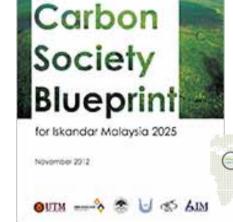
### Iskandar Malaysia LCS Blueprint 2025





### Iskandar Malaysia

2,216 km<sup>2</sup> 1.64 million people (2010) 3 million people (2025)





Iskandar Malaysia

main southern development corridor in Johor, Malaysia

### Iskandar Malaysia LCS Blueprint 2025



Officially launched @ COP 18, Doha, Qatar on 30 Nov. 2012

the R.H. Prime Minister of Malaysia

on 11 Dec. 2012






### Iskandar Malaysia


main southern development corridor in Johor, Malaysia



Iskandar Malaysia

main southern development corridor in Johor, Malaysia







Prepared by:















In Collaboration with:











## Beyond IM LCS 2025? – Scaling the Non-linear Learning Curve towards Full Decarbonisation

☐ Iskandar Malaysia adopts *progressive decarbonisation* of the region's economic growth and development up to 2025 ☐ Iskandar Malaysia will continue to play a crucial role towards full decarbonisation beyond 2025 □ Adequate technological and financial support with strong highlevel and local political will are indispensable □ "Science to Action" (S2A) is the way forward (ensuring good, scientifically grounded and community-rooted LCS policies are materially acted upon, yielding real cuts in GHG emissions with simultaneous *socioeconomic co-benefits* for the people) □ Simultaneous top-down and bottom-up actions with better integration and coordination are essential ☐ A non-linear transformation towards full decarbonisation will be a non-linear learning curve (becoming ever steeper) for Iskandar Malaysia □ UTM-Low Carbon Asia Research Centre is committed to

learning, supporting and contributing to national and global

LCS initiatives

### Please contact us

UTM-Low Carbon Asia Research Centre Block B12, 02-04-01 Faculty of Built Environment

Universiti Teknologi Malaysia 81310 UTM Johor Bahru Johor, MALAYSIA

T: +60-7-5537359

F: +60-7-5538003

E: utmlowcarbon@gmail.com

W: www.utm.my/satreps-lcs





