

Figure 4-28-A Annual Change of  $\beta$ -HCH in Surface Water (geometric mean)

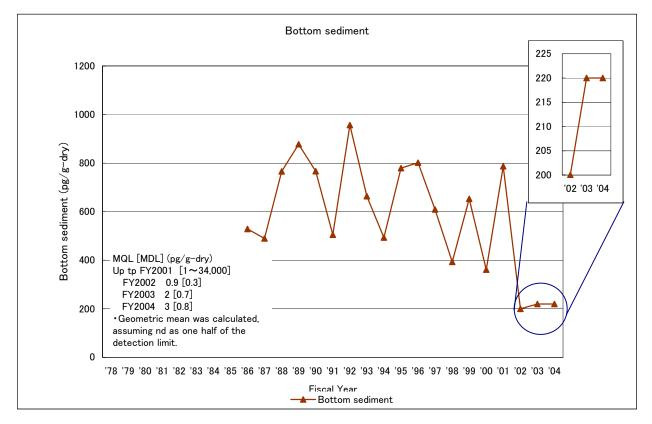


Figure 4-28-B Annual Change of  $\beta$ -HCH in Bottom Sediment (geometric mean)

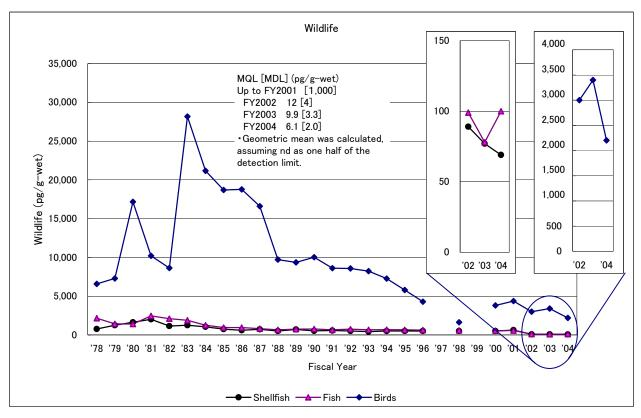


Figure 4-28-C Annual Change of β-HCH in Wildlife (fish, shellfish, birds) (geometric mean)

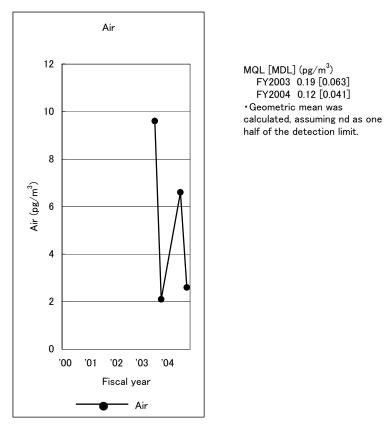


Figure 4-28-D Annual Change of  $\beta$ -HCH in Air (geometric mean)