

MQL [MDL] (pg/g-dry)
FY2002 0.6 [0.2]
FY2003 4 [2]
FY2004 8 [3]
• Geometric mean was calculated, assuming nd as one half of the detection limit.

Figure 4-11-A Annual Change of p,p'-DDE iin Surface Water (geometric mean)

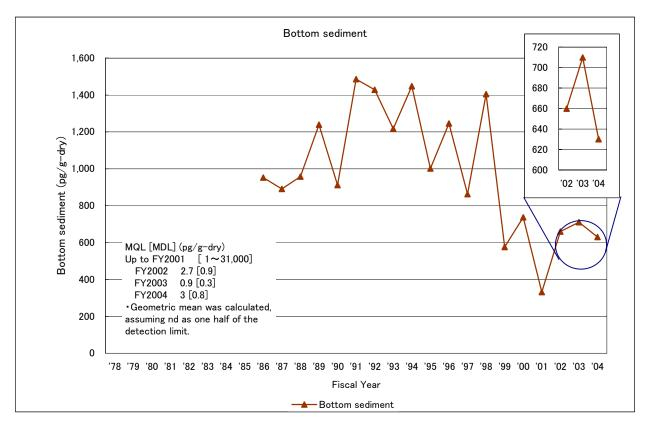


Figure 4-11-B Annual Change of p,p'-DDE in Bottom Sediment (geometric mean)

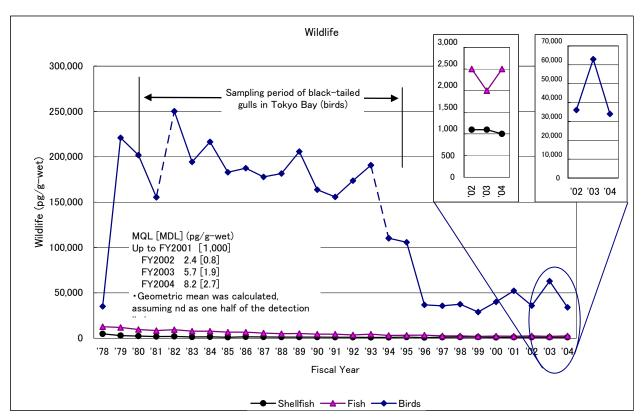


Figure 4-11-C Annual Change of p,p'-DDE in Wildlife (fish, shellfish, birds) (geometric mean)

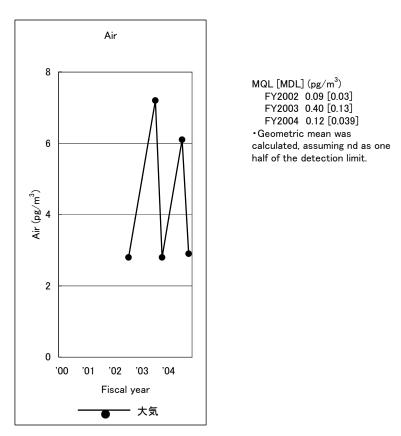


Figure 4-11-D Annual Change of p,p'-DDE in Air (geometric mean)